

Highlights

High-Density Environments

- Delivers exceptional end-user experience even in dense user environments such as stadiums, large public venues, convention centers and school auditoriums
- Industry's first 802.11ax access point with three software programmable modes to optimally manage Enterprise networks, including a mode for dual 5 GHz radios for the most dense environments

Connects More Users and Devices Simultaneously

 Improve user experience and device performance with 4x4:4 5 GHz and 4x4:4 2.4 GHz, with OFDMA technology

Latest in Secure Wi-Fi

 Includes the latest WPA3* Wi-Fi security standard delivering robust protections for users and IoT devices

Optimizes RF for the Optimal User Experience

 ExtremeAl[™] and Smart RF uses Al/ML technology to monitor and automatically adjust Wi-Fi radios to achieve the best coverage and greatest client performance, even in dynamic RF environments

Redundant PoE

• Mission critical networks for 24/7 operations

Cellular Coexistence Filter (CCF)

Minimizes the impact of interference from cellular networks

Integrated Bluetooth for IoT and Guest Engagement

- Leverage the integrated Bluetooth to connection to IoT devices with Thread™ or engage loyalty customers with Apple iBeacon™. Enterprises can use Google Eddystone™ to send advertisements directly to fans or guests. This makes it ideal for venues/stadiums to advertise their app-download pages, captive portals, or site-specific information.Adaptive Smart OmniEdge™ Management
- ExtremeCloud™ delivers a powerful user experience with simple and secure network management
- ExtremeCloud Appliance™ is ideal for campus or private cloud requirements



ExtremeMobility™ AP560 Series for Very Highly Dense Outdoor Venues

Stadium Optimized Wi-Fi 6 Access Points

Product Overview

Extreme Networks is adding a new family of purpose-built 802.11ax (Wi-Fi 6) Access Points (APs) for Stadiums to its Smart OmniEdge[™] portfolio, that support more users and IoT devices with greater performance and efficiency.

Key Benefits Include:

Stadium Optimized - As the Official Wi-Fi Solutions Provider of the NFL, Extreme understands first-hand the unique challenges stadiums present. The AP560 Series builds on that experience, by delivering a custom-designed family of access points that cater specifically to this environment. The unique, modular patent-pending design of our 802.11ax APs supports a high-density of users and devices, while delivering an exceptional user experience.

Flexible Deployment Options - Extreme's experience has taught us there is no one-size-fits-all solution for stadiums. From the field, to bowl seating, to gate entrances, to concierge areas, to parking lots, each area has its own requirements.

Modular Design - The AP560 series delivers flexible deployment options—from under-seat-mounted, to pole-mounted, to APs with software selectable antennas—they ensure an exceptional mobile experience throughout the entire stadium.

*Available in future software release.

WWW.EXTREMENETWORKS.COM

Future-Proofed – Extreme AP560 APs increase device capacity and improve spectral efficiency, allowing stadiums to extract more out of the Wi-Fi spectrum and future-proof their network and investment.

Powered by WiNG7

Extreme's AP560 Series is managed by the Smart OmniEdge solution and powered by the WiNG7 operating system. WiNG's legendary distributed architecture places the intelligence at the edge where it unleashes the true capabilities and performance of 802.11ax, without bottlenecks or limits. WiNG incorporates the functionality of a controller in each access point, enabling network solutions with controller-less solutions using a virtual controller that supports up to 64 access points or distributed solutions, comprised of branch sites with up to 256 access points per site. The solution can scale to 25,000 access points, and are managed with a simple cloud UI and workflow with ExtremeCloud or ExtremeCloud Appliance for campus and private cloud networks.

Extreme Software Configurable Radio

The industry's first 802.11ax access point, with three software programmable modes, optimally manages the dual 5GHz radios for the most dense environments. The AP560, managed by the Smart OmniEdge solution and powered by the WiNG7 operating system, allows for software configurable radios. Network managers can determine software network topology based on user environment, and configure the access points in different modes of operations:

- Mode 1 Traditional dual radio 2.4 GHz and 5 GHz radio
- Mode 2 2.4 GHz/5 GHz sensor Radio 1 and 5 GHz on Radio 2
- Mode 3 Dual 5 GHz radio

Managing the Complexity of RF

Network managers will appreciate a powerful choice of RF management for their 802.11 networks, with SmartRF or ExtremeAl. WiNG's SmartRF is a robust RF management system with Al/ML 'like' functionality. Built on 10 years of experience across thousands of large-scale networks and millions of access points, SmartRF's algorithms manage channels, radios, load balancing, band steering, and many other attributes of the RF.

For enterprises with highly dynamic RF environments, ExtremeAI is a hosted service which delivers the latest in AI/ML technology for RF networks. ExtremeAI monitors and learns the behavior of all your Smart OmniEdge RF networks and applies artificial intelligence to auto tune the network to achieve optimum performance and user experience. Applied to 802.11ax, this technology will lessen the workload of network engineers, while ensuring their network users have the best experience.

ExtremeCloud and ExtremeCloud Appliance

Network managers have a choice of cloud or premise-based solutions, both using the same UI and workflows. ExtremeCloud is a hosted cloud service, while ExtremeCloud Appliance is designed for premise-based solutions of campus and private cloud. Both support secure zero-touch provisioning that significantly reduces deployment time connectivity via a single pane of glass for unified management of Extreme wired and wireless components in your network.

See the <u>ExtremeCloud</u> and <u>ExtremeCloud Appliance</u> data sheets for details and ordering part numbers.

802.11ax Technology

Whereas prior generations of 802.11n, 802.11ac Wave 1 and Wave 2, can be considered generational improvements, each building on the prior standard, the new PHY technology of 802.11ax adds a significant level of new technology which takes Wi-Fi networks to an entirely new level.

To learn more about 802.11ax, go to: https://www.extremenetworks.com/are-you-ready-for-802-11ax/.

Extreme AP560 Series At-A-Glance

AP560i-FCC AP560i-WR	Access Point Only - No mounting brackets (omnidirectional)	802.11ax High-Capacity Indoor/Outdoor AP with omnidirectional antenna	(E)
AP560u-FCC	Under Seat Access Point Bundle including: • AP560i-FCC Access Point • EIO-03 Under Seat Housing • 30524 (WS-EIO-02 Silicone Rubber Kit) Note: To build AP560u-WR, quote the above	802.11ax High-Capacity Indoor/Outdoor AP with omnidirectional antenna. Targeted for under-the-seat deployments with a small physical footprint offering flexible installation options and IP67 protection from surrounding elements (ie. weather, tampering from fans, pressure washing). Two Mounting Options: Flat or sloped.	Flat Mounted Option
AP560m-FCC	Pole Mount Access Point Bundle: • AP560i-FCC Access Point • KT-147407-02 Bracket Kit Note: To build AP560u-WR, quote the above parts "à la carte"	802.11ax High-Capacity Indoor/Outdoor AP with IP67 protection from environmental elements. Targeted for overhead and pole mount deployments.	Slope Mounted Option
AP560h-FCC AP560h-WR	Access Point Only: No mounting bracket (software selectable antennas).	802.11ax High-Capacity Indoor/Outdoor AP with software selectable antennas: 30 and 70 degree directional antennas.	(E)
AP560t-FCC	Overhead Access Point Bundle: • AP560h-FCC Access Point • MB0-ART02 Extension Arm • 30520 (WS-MB0-POLE01) Not Included: • EIO-03-SP (Only required if AP560h down-tilt is expected to be greater than 20 degrees) Note: To build AP560t-WR, quote the above parts "å la carte"	802.11ax High-Capacity Indoor/Outdoor AP with software selectable antennas for 30 and 70 degree beam widths, flexible installation options and IP67 protection from environmental elements.	

Specifications

Product Features	AP560i/AP560h
Ger	neral
Fully-Featured Enterprise Class AP	✓
Number of Wi-Fi Radios	2
Internet of Things (IoT) Radio	Dual mode selectable (2.4 GHz with coexistence) Bluetooth Low Energy (BLE) 4.1- Single and Dual mode operation (Classic and Low Power Profiles 802.15.4 -2011)
MIMO Implementation for High-Performance 11ax, 11ac, and 11n	4x4
Number of Spatial Streams	4 per radio

Product Features	AP560i/AP560h		
Number of Simultaneous Streams	5 GHz radio: Four spatial stream Multi User (MU) MIMO for up to 4.8 Gbps wireless data rate to up to four 1 SS or two 2SS HE160 802.11ax DL-MU-MIMO capable client devices simultaneously (max)* Four spatial stream Multi User (MU) MIMO for up to 2.4 Gbps wireless data rate to up to four 1 SS or two 2SS HE80 802.11ax DL-MU-MIMO capable client devices simultaneously (typical)* 2.4 GHz radio: Four spatial stream Multi User (MU) MIMO for up to 1.148 Gbps wireless data rate to up to four 1 SS or two 2SS HE40 802.11ax DL-MU-MIMO capable client devices simultaneously (max)* Four spatial stream Multi User (MU) MIMO for up to 572 Mbps wireless data rate to up to four 1 SS or two 2SS HE20 802.11ax DL-MU-MIMO capable client devices simultaneously (typical)*		
Maximum 2.4 GHz Radio	1.148 Gbps (40 MHz)		
Maximum 5 GHz Radio	4.8 Gbps (Full 5 GHz 160 MHz)		
Number of SSIDs Supported Per Radio/Total	8/16		
Simultaneous Users Per Radio/Total	256/512 Per AP		
Mode of Operation	Semi-autonomous/Autonomous		
Plug and Play Operation/Zero Touch Deployment	Yes		
Security and Standards	WPA, WPA2 (AES), WPA3*, 802.11i, 802.1x, IPSec, IKEv2, PKCS #10, X509 DER/PKCS #12, SSL		
Multiple Opc	erating Modes		
Centralized Data Paths Within Same SSID	✓		
Application Based Distributed and Centralized Data Paths Within Same User/Device Session	✓		
Simultaneous RF Monitoring and Client Services	✓		
BYOD/Device Fingerprinting Visibility	✓		
Application/Layer 7 Visibility and Control	✓		
In-Channel WIDS	✓		
In-Channel WIPS	✓		
Dedicated Multi-Channel WIDS (Guardian Mode)	✓		
Dedicated Multi-Channel WIPS (Guardian mode)	✓		
Locates Devices and Threats via RF Triangulation	✓		
Remote Access Point	✓		
Hardware-Based, End-to-End Data and Control Plane Encryption	✓		
Private and Public Cloud Deployments	✓		
Policy Enforcement for Wireless Clients (L2-L7 Access Control, QoS, Rate Limiting, and VLAN Containment)	✓		
Hybrid (Operation		
Security Scanning and Serve Clients On Same Radio	✓		
Multi-Channel Dedicated Security Scanning	✓		
Adaptive Radio Management			
Dynamic Channel Control	802.11h: DFS and TPC support (ETSI)		
Efficient Use of the Spectrum with A Multi-Channel Architecture	✓		
Automatic Transmit Power and Channel Control	✓		
Self-Healing with Coverage Gap Detection	✓		
Band Steering with Multiple Steering Modes	✓		

^{*}Note: Available in future software release.

Product Features	AP560i/AP560h	
Per-Area Intelligent load balancing	✓	
Airtime Fairness	✓	
Performance Protection In Congested Rf Environments	✓	
Fast Transition Roaming (802.11r)	✓	
Mitigates Co-Channel Interference with Coordinated Access	✓	
Mitigates Adjacent Channel Interference with Optimized Receive Sensitivity	✓	
Efficient Reuse of Channels At Shorter Intervals	✓	
Mitigates Non 802.11 Interference Without Dedicated Radios	✓	
Probe Suppression and Client Link Monitoring	✓	
Management Frame Protection (802.11w)	✓	
Quality o	f Service	
Quality of Service (WMM, 802.11e)	✓	
Power Save WMM-PS	✓	
Fast BSS Transition, Voice-Enterprise (802.11r)	✓	
Pre-Authentication (Pre-Auth)	✓	
Opportunistic Key Caching (OKC)	✓	
Bonjour/Llmnr/UPNP Identification, Containment and Control	✓	
Supports Voice, Video, and Data Using the Same SSID	✓	
Prioritizes Voice Over Data for Both Tagged and Untagged Traffic	✓	
Rate Limiting (Rule and User-Based)	✓	
Rule and Role Based QoS Processing	✓	
Multicast R	ate Control	
Multicast to Unicast Conversion	✓	
Adaptable Rate Multicast	✓	
Power Save Mode Optimization for Multicast	✓	
Wireless	Service	
Media Access Protocol	CSMA/CA with ACK	
Data Rates	802.11b: 1, 2, 5.5, 11 Mbps 802.11a: 6, 9, 12, 18, 24, 36, 48, 54 Mbps 802.11g: 1, 2, 5.5, 6, 9, 11, 12, 18, 24, 36, 48, 54 Mbps 802.11n: (2.4 GHz); 6.5 to 600 (MCS0 to MCS15, HT20 to HT40) 802.11n: (5 GHz); 6.5 to 600 (MCS0 to MCS15, HT20 to HT40) 802.11ac: 6.5 to 3467 (MCS0 to MCS9, NSS=1 to 4, VHT20 to VHT160) 802.11ax: (2.4 GHz): 3.6 to 574 (MSC0 to MSC11, NSS = 1 to 2, HE20 to HE40) 802.11ax: (5 GHz): 3.6 to 4803 (MSC0 to MSC11, NSS = 1 to 4, HE20 to HE160) See 802.11a Receiver Sensitivity Table below See 802.11ax Receiver Sensitivity Table below See 802.11ax Receiver Sensitivity Table below	
Frequency Bands	802.11ax/ac/a/n: 5.15 to 5.25 GHz (FCC) 5.25 to 5.35 GHz (FCC) 5.47 to 5.725 GHz (FCC) 5.725 to 5.850 GHz (FCC) 802.11b/g/n: 2.400 to 2.4835 GHz (FCC)	

Product Features	AP560i/AP560h
Wireless Modulation	802.11ax: OFDMA (1024-QAM) 802.11ac: OFDM (BPSK, QPSK, 16-QAM, 64QAM, 256-QAM) 802.11ac Packet Aggregation: A-MPDU, A-MSDU 802.11ac Very High-Throughput (VHT): VHT20/40/80 802.11ac Advanced Features: LDPC, STBC, Maximum Likelihood (ML) Detection 802.11n: OFDM (BPSK, QPSK, 16-QAM, 64-QAM) 802.11n High-throughput (HT) support: HT 20/40 802.11n Packet aggregation: A-MPDU, A-MSDU 802.11n Advanced Features: LDPC, STBC and TxBF 802.11a: OFDM (BPSK, QPSK, 16-QAM, 64-QAM) 802.11g: DSSS and OFDM 802.11b: DSSS

Max Antenna Gain (AP560i)			
Software Mode	Radio 1	Radio 2	IoT Radio
Mode 1	2.4 GHz 4 dBi	5 GHz 5 dB	5 dBi
Mode 2	2.4 GHz 4 dBi 5 GHz 6 dBi	5 GHz 6 dBi	5 dBi
Mode 3	5 GHz 5 dBi	5 GHz 6 dBi	5 dBi

Max Antenna Gain (AP560h 30deg)			
Software Mode	Radio 1	Radio 2	IoT Radio
Mode 1	2.4GHz 8 dBi	5GHz 8 dBi	3 dBi
Mode 2	2.4GHz 8 dBi 5GHz 8 dBi	5GHz 8 dBi	3 dBi
Mode 3	5GHz 8 dBi	5GHz 8 dBi	3 dBi

Max Antenna Gain (AP560h 70deg)			
Software Mode	Radio 1	Radio 2	IoT Radio
Mode 1	2.4GHz 6 dBi	5GHz 6 dBi	3 dBi
Mode 2	2.4GHz 6 dBi 5GHz 6 dBi	5GHz 6 dBi	3 dBi
Mode 3	5GHz 6 dBi	5GHz 6 dBi	3 dBi

Physical Characteristics		
Dimensions	AP560i - 11.3" x 10" x 2.9" (288 mm x 254 mm x 75 mm) AP560h - 11.3" x 18.9" x 3.5" (288 mm x 481 mm x 88 mm)	
Housing	AP560i - 8.99 lbs - 4.08 kg AP560h - 10.5 lbs - 4.77 kg	
Mounting Bundles	AP560u-FCC = AP560i-FCC + WS-EIO-02 (30524) + EIO-03 = Under Seat Mounting AP560t-FCC = AP560h-FCC + WS-MBO-POLE01 (30520) + MBO-ART02 = Overhead - Software selectable Antenna AP560m-FCC = AP560i-FCC + KT-147407-02 = Internal Antenna AP560 and pole mount bracket	
IP Rating	IP67	
LAN Ethernet	1 x 100/1000/2500/5000 Mbps auto-negotiation Ethernet port, RJ45 $$ 1 x 10/100/1000 Mpbs auto-negotiation Ethernet port , RJ45	
Console port	RJ45	
USB Port	USB 3.0 port, Type A for purpose built modules	
PoE Failover	Redundant PoE Capable	
LEDs Activity Indication	Two top mounted LEDs – multiple LED radio Indicators	

Physical Characteristics (cont.)		
Energy Efficient 802.3az Energy-Efficient Ethernet		
Anti-Theft Locks	Kensington Lock Security Hanger Lock	
Warranty 1 Year Warranty (WiNG)		
MTBF	319,436 Hours AP560i, 313,544 Hours AP560h	

Note: Actual available power would vary based on local regulatory requirement and actual channels used for operation.

Environmental		
Operating Temperature -AP560i Temperature -40° C to +55° C (-40° F to + 131 F)		
Operating Temperature -AP560h	Temperature -40° C to +55° C (-40° F to +131 F)	
Humidity	0 - 95% (noncondensing)	
Storage and Transportation	Temperature -40° C to +70° C (-40° F to + 158° F)	
Electrostatic Discharge	15kV air, 8kV contact	

Power Specifications		
Operating Voltage	PoE-PD: 48-57VDC	
Operating Current	PoE-PD: 500mA at 48V	
PoE PD Class	802.3at	
Power consumption	Max: 22 W (specify mode without USB) Idle (radios ON) : 9.5 W Typical 18 W; Max 22 W	
Warranty	1 Year Warranty (WiNG)	

Wireless and EMC		
Compliance	FCC CFR 47 Part 15, Class B ICES-003 Class B FCC Subpart C 15.247 FCC Subpart E 15.407	
Safety	EN 60950-1, 62368-1 UL 60950-1, 62368-1 CAS 22.2 No. 60950-1-03, 62368-1 AS/NZS 60950.1, 62368-1	

Wi-Fi Alliance Certifications - Certifiable for Wi-Fi 6 and WPA3		
Wi-Fi CERTIFICATION™ a, b, g, n, ac, ax*	Wi-Fi Vantage 2*	
WMM, WMM-Power Save*	- 11ac	
WPA, WPA2 and WPA3*	- Passpoint (release 2)	
Wi-Fi- Enhanced Open™*	- Agile Multiband	
Wi-Fi Location*	- Optimized Connectivity	

Ordering Information

Part Number	Description	
Access Points		
AP560u-FCC	Cloud-ready, Dual 5GHz, Dual band, Sensor radio, Dual Radio 802.11ax/ac/abgn, 4x4:4 MIMO Outdoor 11ax access point. Internal Antenna + Underseat Mounting Kit (p/n: 30524 [WS-EIO-02], EIO-03) Domain: US and Columbia	
AP560t-FCC	Cloud-ready, Dual 5GHz, Dual band, Sensor radio, Dual Radio 802.11ax/ac/abgn, 4x4:4 MIMO Outdoor 11ax access point. Internal 30deg/70deg Panel Antenna + Mounting Kit (p/n: 30520 [WS-MBO-POLE01], MBO-ART02) Domain: US and Columbia	
AP560m-FCC	Cloud-ready, Dual 5GHz, Dual band, Sensor radio, Dual Radio 802.11ax/ac/abgn, 4x4:4 MIMO Outdoor 11ax access point. Internal Antenna + Mounting Kit (p/n: KT-147407-02) Domain: US and Columbia	
AP560i-FCC	Cloud-ready, Dual 5GHz, Dual band, Sensor radio, Dual Radio 802.11ax/ac/abgn, 4x4:4 MIMO Outdoor 11ax access point. Internal Antenna Domain: US and Columbia	
AP560h-FCC	Cloud-ready, Dual 5GHz, Dual band, Sensor radio, Dual Radio 802.11ax/ac/abgn, 4x4:4 MIMO Outdoor 11ax access point. Internal 30deg/70deg Panel Antenna Domain: US and Columbia	
AP560i-WR	Cloud-ready, Dual 5GHz, Dual band, Sensor radio, Dual Radio 802.11ax/ac/abgn, 4x4:4 MIMO Outdoor 11ax access point. Internal Antenna Domain: Canada, EMEA and Singapore	
AP560h-WR	Cloud-ready, Dual 5GHz, Dual band, Sensor radio, Dual Radio 802.11ax/ac/abgn, 4x4:4 MIMO Outdoor 11ax access point. Internal 30deg/70deg Panel Antenna Domain: Canada, EMEA and Singapore	
	Accessories	
30524	WS-EIO-02 Silicone Rubber Chamfer Gasket Kit for WS-EIO-01 or EIO-03 AP Enclosure	
EIO-03	Underseat Mounting Solution for AP560i	
EIO-03-SP	Service Panel for AP560i/AP560h	
KT-147407-02	OUTDOOR MOUNTING HARDWARE KIT FOR OUTDOOR ACCESS POINTS- STAINLESS STEEL FOR HARSH ENVIRONMENTS	
KT-150173-01	OUTDOOR AP 12 IN EXT ARM FOR MNTG KIT	
30520	WS-MBO-POLE01 Outdoor Pole mounting bracket for AP3917i/e or AP7662 i/e	
MBO-ART02	MBO-ART02 Articulating Mtg Brkt	
Mid-Span PoE Devices		
PD-9001GR-ENT	Single Port, 1 Gigabit 802.3at PoE Midspan	

Note: Actual available power would vary based on local regulatory requirement and actual channels used for operation.

Warranty

As a customer-centric company, Extreme Networks is committed to providing quality products and solutions. In the event that one of our products fails due to a defect, we have developed a comprehensive warranty that protects you and provides a simple way to get your products repaired or media replaced as soon as possible.

Service and Support

Extreme Networks provides comprehensive service offerings that range from Professional Services to design, deploy and optimization of customer networks, customized technical training, to service and support tailored to individual customer needs. Please contact your Extreme Networks account executive for more information about Extreme Networks Service and Support.

For full warranty terms and conditions please go to: https://extremeportal.force.com/.

IoT Radio Sensitivity

Typical Receiver Sensitivity	dBm
BlueTooth Low Energy	-90
802.15.4	-100

Radio RF Performance

2.4 GHz

	Maximum Transmit Power (dBm) per Transmit Chain	Receiver Sensitivity (dBm) per Receiver Chain	
	For mode 1 and 2. For Dual 5G (mode 3) target power reduces by 2dB.	For mode 1 and 2. For Dual 5G (mode 3) sensitivity reduces by 2dB.	
	AP560i/AP560h	AP 560i/AP560h	
802.11b			
1 Mbps	18	-97	
11 Mbps	18	-89	
	802.11g		
6 Mbps	18	-95	
54 Mbps	16	-76	
	802.11n HT20		
MCS 0	18	-93	
MCS 7	16	75	
	802.11ax HE20		
MCS 0	18	-93	
MCS 11	14	-63	

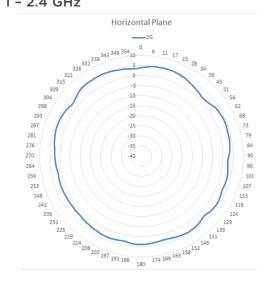
Radio RF Performance

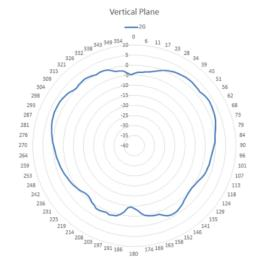
5 GHz

	Maximum Transmit Power (dBm) per Transmit Chain	Receiver Sensitivity (dBm) per Receiver Chain	
	For mode 1 and 2. For Dual 5G (mode 3) target power reduces by 2dB.	For mode 1 and 2. For Dual 5G (mode 3) sensitivity reduces by 2dB.	
	AP560i/AP560h	AP 560i/AP560h	
	802.11a		
6 Mbps	18	-91	
54 Mbps	17	-74	
	802.11n HT20		
MCS 0	18	-91	
MCS 7	16	-72	
MCS 0	18	-89	
MCS 7	16	-69	
	802.11ac VHT20		
MCS 0	18	-91	
MCS 8	15	-68	
	802.11ac VHT40		
MCS 0	18	-89	
MCS 9	15	-63	
	802.11ac VHT80		
MCS 0	18	-86	
MCS 9	15	-60	
	5 GHz, 802.11ac VHT160		
MCS 0	18	-81	
MCS 9	15	-57	
	5 GHz, 802.11ax HE20		
MCS 0	18	-90	
MCS 11	14	-60	

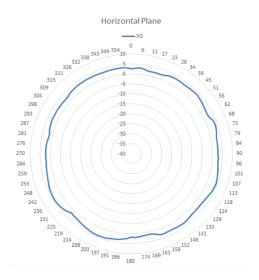
AP560i Antenna Radiation Patterns

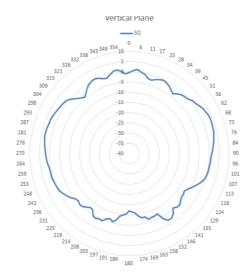
Radio 1 - 2.4 GHz



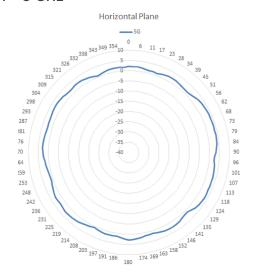


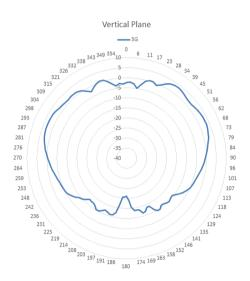
Radio 2 - 5 GHz





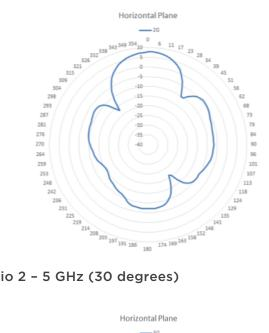
Radio 1 - 5 GHz

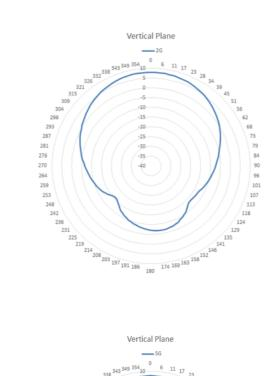




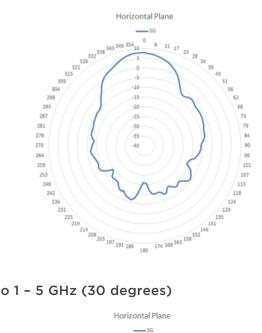
AP560h Antenna Radiation Patterns

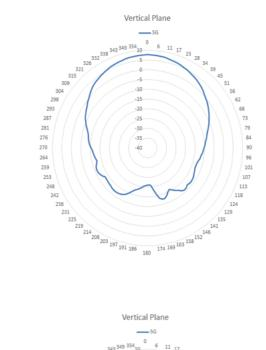
Radio 1 -2.4 GHz (30 degrees)



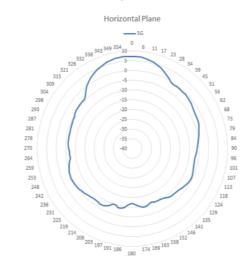


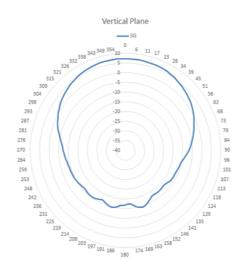
Radio 2 - 5 GHz (30 degrees)





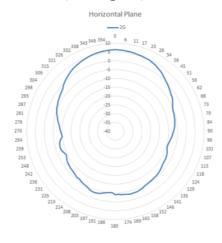
Radio 1 - 5 GHz (30 degrees)

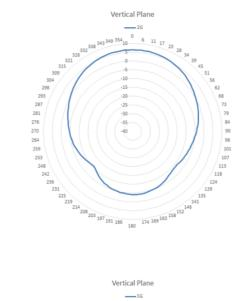




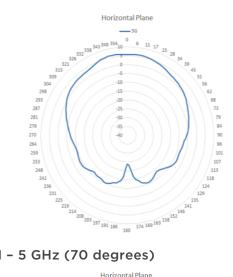
AP560h Antenna Radiation Patterns

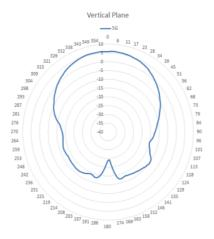
Radio 1 - 2.4 GHz (70 degree)



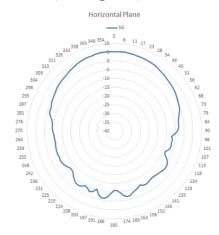


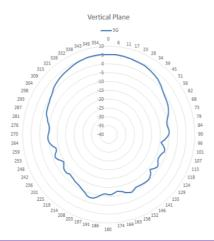
Radio 2 - 5 GHz (70 degrees)





Radio 1 - 5 GHz (70 degrees)







http://www.extremenetworks.com/contact

 $@2019 \ Extreme \ Networks, Inc. \ All \ rights \ reserved. \ Extreme \ Networks \ and \ the \ Extreme \ Networks \ logo \ are \ trademarks \ or \ registered \ trademarks \ of \ Extreme \ Networks, Inc. \ in \ Networks \ logo \ are \ trademarks \ or \ registered \ trademarks \ of \ extreme \ Networks, Inc. \ in \ Networks \ logo \ are \ trademarks \ or \ registered \ trademarks \ of \ extreme \ Networks, Inc. \ in \ Networks \ logo \ are \ trademarks \ or \ registered \ trademarks \ of \ extreme \ Networks, Inc. \ in \ Networks \ logo \ are \ trademarks \ or \ registered \ trademarks \ of \ extreme \ Networks, Inc. \ in \ Networks \ logo \ are \ trademarks \ or \ registered \ trademarks \ of \ extreme \ Networks, Inc. \ in \ Networks \ logo \ are \ trademarks \ or \ registered \ trademarks \ of \ extreme \ Networks \ logo \ are \ trademarks \ or \ registered \ trademarks \ of \ extreme \ Networks \ logo \ are \ trademarks \ or \ registered \ logo \ are \ trademarks \ or \ registered \ registered \ trademarks \ or \ registered \ registered \ trademarks \ or \ registered \ trademarks \ or \ registered \ trademarks \ or \ registered \ regist$ the United States and/or other countries. All other names are the property of their respective owners. For additional information on Extreme Networks Trademarks please see http://www.extremenetworks.com/company/legal/trademarks. Specifications and product availability are subject to change without notice. 22843-0719-23